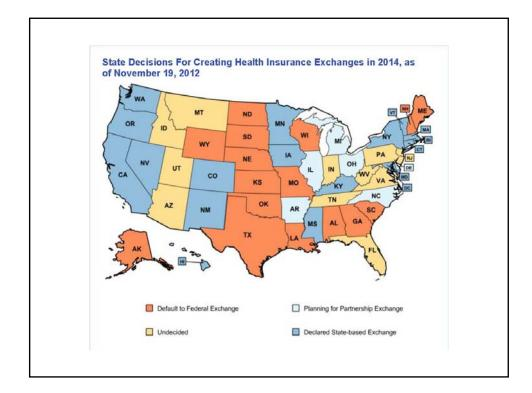
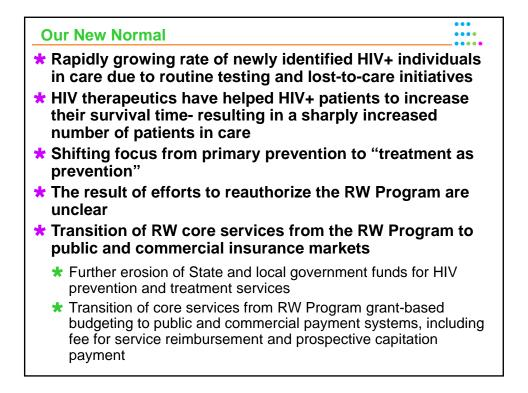
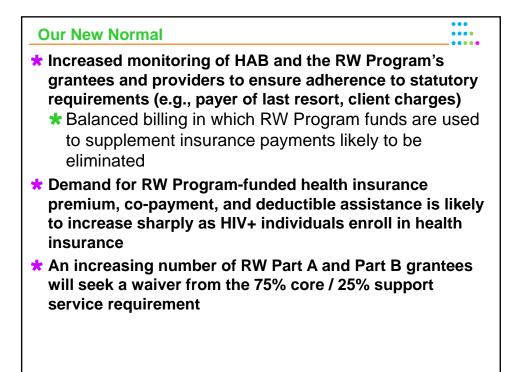
Readiness for Health Insurance Participation by Ryan White Program Providers: The Time is Now! HRSA HIV/AIDS Bureau All Grantee Meeting Session 230, November 27, 2012	
Julia Hidalgo, ScD, MSW, MPH Positive Outcomes, Inc. & George Washington University Julia.hidalgo@positiveoutcomes.net	••••
Jonathan Hanft, PhD Hennepin County Human Services & Public Health Department Jonathan.Hanft@co.hennepin.mn.us	
Michael Goldrosen HIV/AIDS Services Division, Boston Public Health Commission MGoldrosen@bphc.org	•••

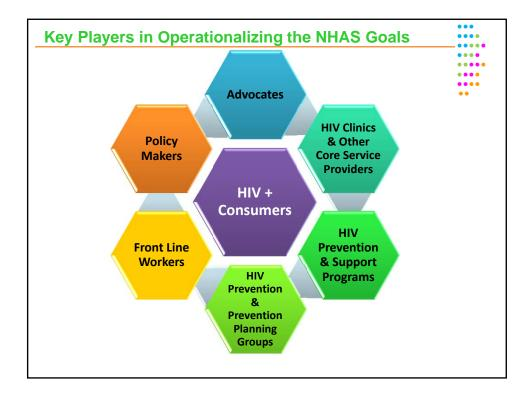
Introduction	•••
 Healthcare reform is taking place at varied speed across the L with some states moving quickly to implement reform while or lag behind 	
 New models of care and financing are being rapidly implemented in so states Other states waited to implement State-level policies to address the Pa Protection and Affordable Care Act (ACA) until the Supreme Court dec and the outcome of the November election There are several other AGM sessions offering information ab the ACA legislation, implementation schedule, and status of k ACA components 	atient ision out
 In this session, we focus on practical steps to ensure that the care and financing system is sustained in this new era of expandent health insurance coverage for many US residents 	
We benefit from the experience of Ryan White (RW) Program F grantees operating in Massachusetts and Minnesota- states w long-term publicly funded health insurance expansion program	vith
 We will end by opening the discussion to address your questi and comments 	ons

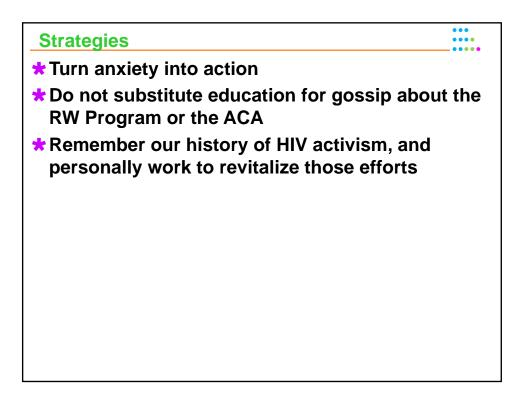


Furthering the National HIV/AIDS Strategy (NHAS)	•••
Goals	••••
* Reducing new HIV infections	•••
Increasing access to care and improving health outcomes for HIV+ persons	
* Reducing HIV-related health disparities	
 Achieving a more coordinated national response to US HIV epidemic 	the
Operationalizing the Goals	
Educating and mobilizing HIV+ individuals, their ca providers, planning groups, and policy makers	re
Sustaining and improving the existing HIV services infrastructure	i
 Eliminating redundancy, adopting good business practices, and fostering an HIV-experienced workfor 	orce
 Designing an HIV financing system that covers the of care 	







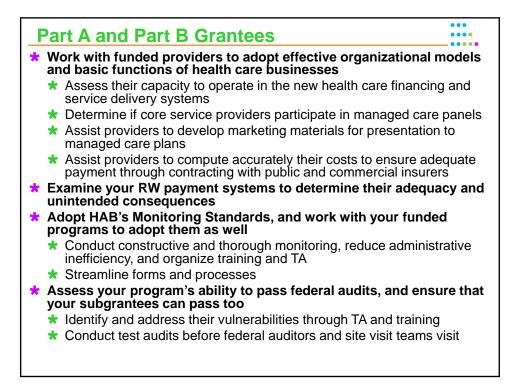


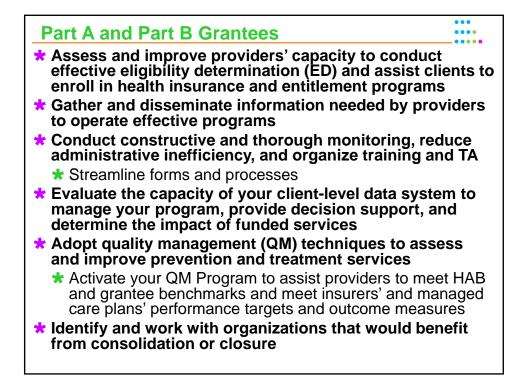
...

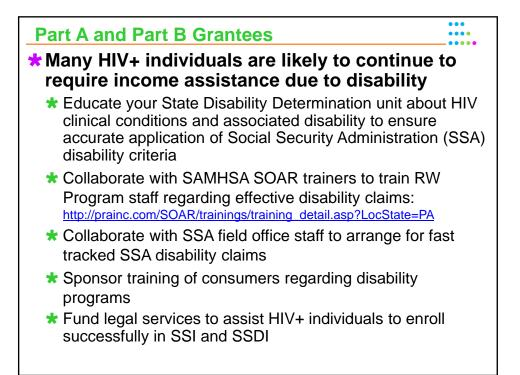
Part A and Part B Grantees

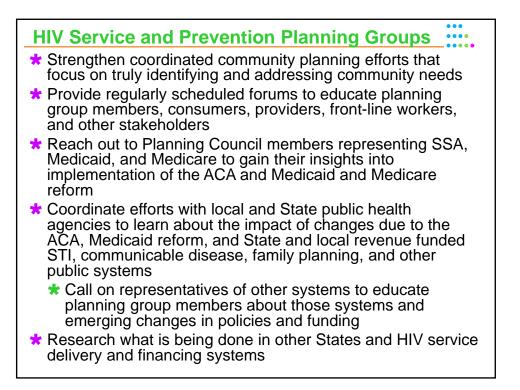
Call on HAB and the CDC to help you navigate this troubling time through clear and realistic policies, reduced complexity and administrative burden, effective advice, and practical TA

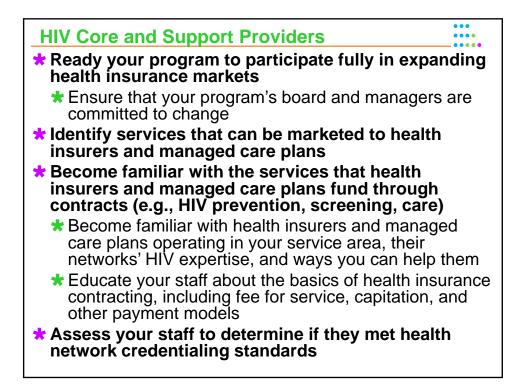
- Monitor State Medicaid and Health Insurance Exchanges in their efforts to expand health insurance enrollment, covered benefits, and payment systems
 - Contribute to the design of these policies to address the unique clinical needs of HIV+ individuals
- Educate insurers and managed care systems about HIV services that may be included in essential and covered health benefits
 - Medical case management, linkage to care services, patient navigators, outreach, treatment educators
- Collaborate with HIV providers to educate government officials and health insurers about HIV finance systems that adequately cover HIV program costs
- Help educate Medicaid staff about the HIV enhanced reimbursement and service models adopted by other states

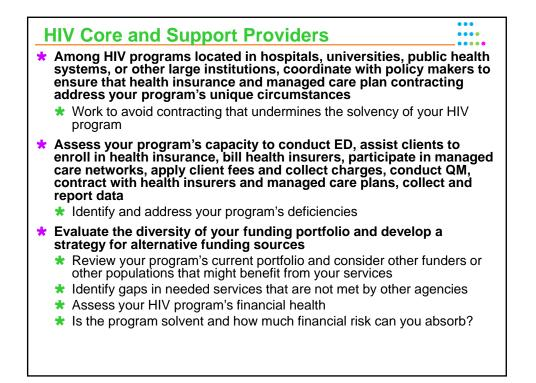




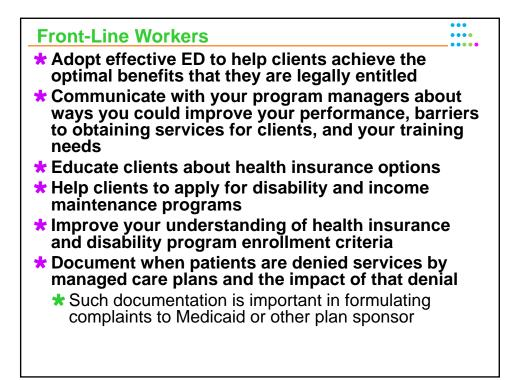


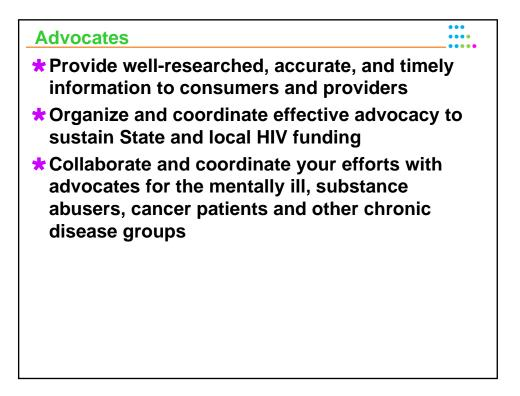


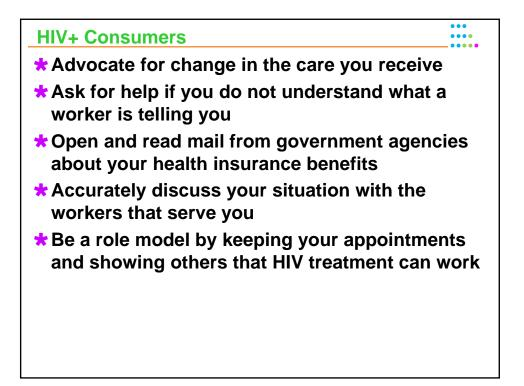




HIV Core and Support Providers
Determine if pursuing federally qualified status would benefit your program
Calculate the cost of providing your services so that you can determine if RW Program, health insurance, managed care, and other contracts cover your costs
Establish or improve health insurance billing systems
Assess your space and staffing capacity, and determine the number of new clients you could serve
Improve your program's capacity to conduct ED
For insured clients, become aware of their covered benefits and do not charge the RW Program for those services
 Assess the quality of your services to ensure that clients receive high quality prevention and care, identify deficiencies, and improve performance
Assess broken appointment and lost to care rates and improve your processes
 Streamline your services and collaborate with other agencies if they have demonstrated their capacity Avoid duplicating services



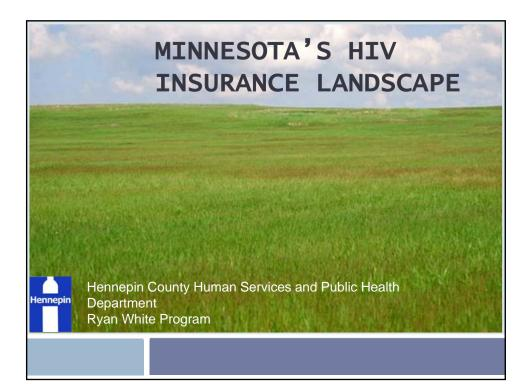


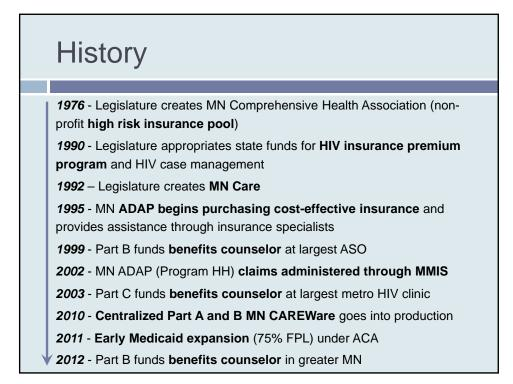


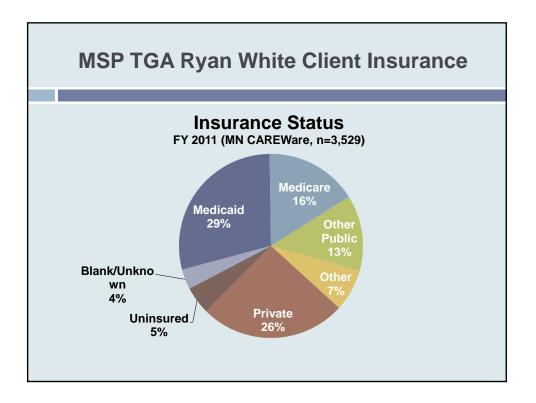
ACA Resources	•••
 Families USA: <u>http://www.familiesusa.org/</u> Health Care and You: http://www.healthcareandyou.org/ HIV Health Reform: http://www.hivhealthreform.org/ 	••••
 Kaiser Family Foundation: <u>http://www.kff.org/</u> National Association of Community Health Cen<u>http://www.nachc.com/healthreform.cfm</u> Project Inform: <u>http://www.projectinform.org/projects/healthcareorm/</u> Treatment Access Expansion Project: <u>http://www.taepusa.org/</u> 	

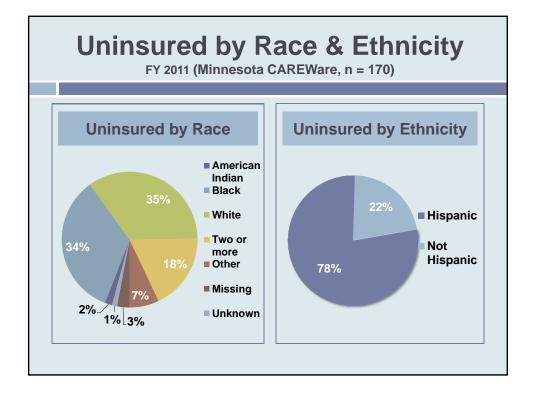
ACA Resources

- Families USA: <u>http://www.familiesusa.org/</u>
- Health Care and You: http://www.healthcareandyou.org/
- HIV Health Reform: <u>http://www.hivhealthreform.org/</u>
- Kaiser Family Foundation: <u>http://www.kff.org/</u>
- National Association of Community Health Centers: <u>http://www.nachc.com/healthreform.cfm</u>
- Project Inform: <u>http://www.projectinform.org/projects/healthcarereform/</u>
- Treatment Access Expansion Project: <u>http://www.taepusa.org/</u>

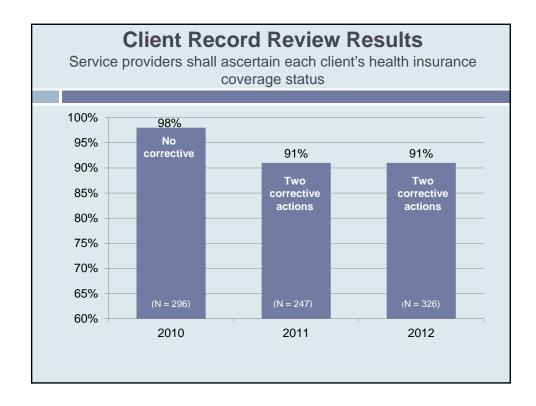










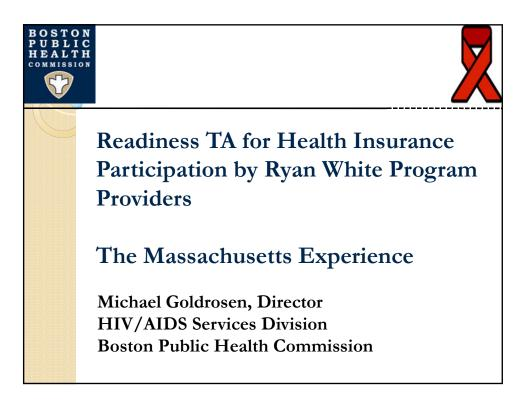


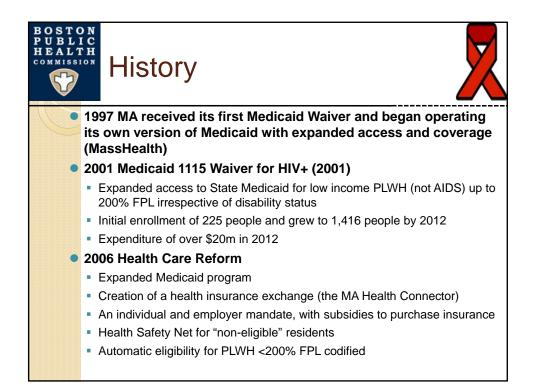


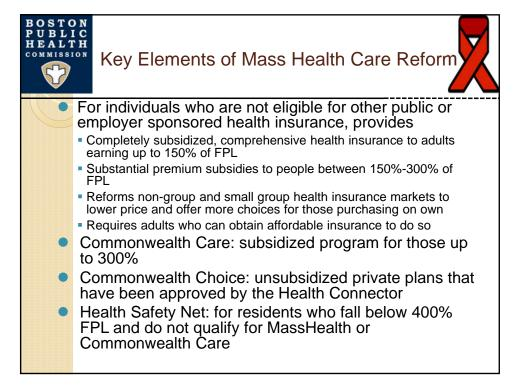
Minnesota Contacts for More Information

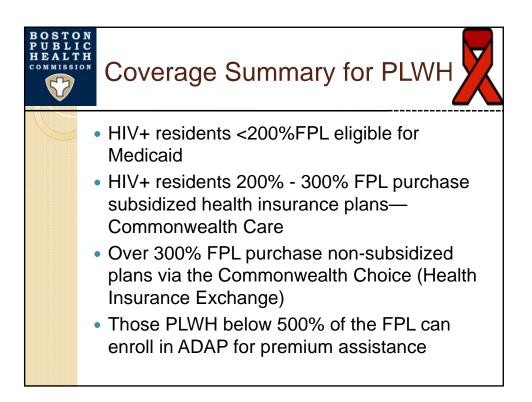
Jonathan Hanft, PhD Ryan White Program Coordinator Hennepin County Human Services & Public Health Department 525 Portland Ave., L963 Minneapolis, MN 55415 Phone: 612.348.5964 jonathan.hanft@co.hennepin.mn.us

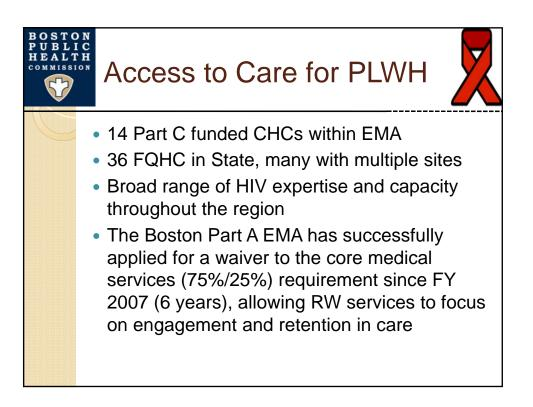
Dave Rompa HIV/AIDS Program (Program HH) Director Minnesota Department of Human Services P.O. Box 64972 St. Paul, MN 55164-0972 651.431.2378 Dave.Rompa@state.mn.us















According to an estimate by the MA Division of Health Care Finance and Policy published in December 2010: • 98.1% of all residents are insured

BOSTON PUBLIC HEALTH COMMISSION		HDAP Exper / (EMA)	nditures by	<u> </u>	
	Fiscal Year	Full-Pay	Premiums	Co-Pay	
	FY03	\$7,313,764	\$1,327,752	\$733,431	
	FY04	\$10,022,364	\$2,445,890	\$1,173,005	
	FY05	\$8,698,394	\$5,019,173	\$1,434,885	
	FY06	\$4,089,792	\$6,010,225	\$1,576,339	
	FY07	\$3,505,786	\$7,254,377	\$1,701,213	
	FY08	\$3,436,071	\$8,119,254	\$1,718,634	
	FY09	\$4,055,614	\$7,605,950	\$2,092,994	
	FY10	\$3,961,328	\$8,254,902	\$2,367,508	
	FY11	\$3,673,250	\$8,969,507	\$2,577,769	
	FY12	\$3,680,964	\$9,437,154	\$2,842,416	

